Please make sure that you print this resource at 100% so that all measurements are correct. To do this, follow the relevant steps below.

Adobe Reader or Adobe Acrobat

- Adobe Reader is a free PDF viewer, from Adobe. To install a copy of Adobe Reader, go to https://get.adobe.com/uk/reader/.
- · Once Adobe Reader is installed, open your PDF.
- Go to File>Print.
- · Under 'Page Sizing & Handling', select 'Size'.
- From here, make sure that 'Actual Size' is selected.
- Print this page as a test, making sure that the shape below is the correct size once printed.
- · If the test print is correct, print your PDF.

Foxit Reader

- · Go to File>Print.
- · Set the 'Scaling' to 'None'.
- Print this page as a test, making sure that the shape below is the correct size once printed.
- If the test print is correct, print your PDF.

◆ 5cm **→**

Web Browser

- If printing from a web browser, such as Chrome, Firefox or Microsoft Edge make sure that your printer is set to print at 100%, either by unticking 'Fit to Page' or selecting 'Actual Size'.
- Print this page as a test, making sure that the shape below is the correct size once printed.
- If the test print is correct, print your PDF.

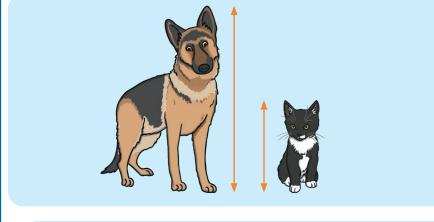




Height

The dog is **taller** than the cat.

The cat is **shorter** than the dog.

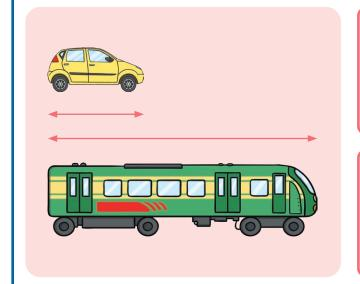




tallest

shortest

Length




The car is **shorter** than the train.

The train is **longer** than the car.



longest



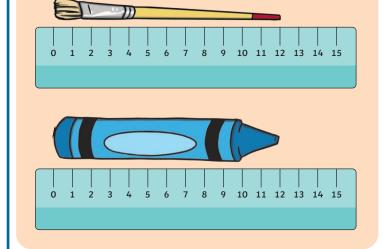


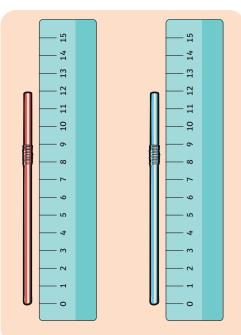
Length and Height

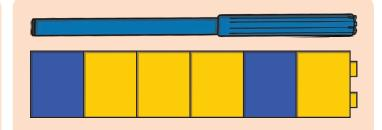
The same length.

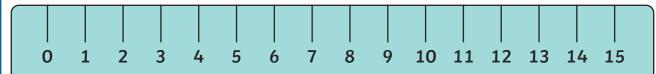
The same height.

This pen is 6 cubes long.









This ruler is to scale.

